

International Journal of Epidemiology, 2015, 1–13 doi: 10.1093/ije/dyv026 Cohort Profile



Cohort Profile

Cohort Profile: The Barwon Infant Study

Peter Vuillermin,^{1,2,3,4,*} Richard Saffery,^{2,4} Katrina J Allen,^{2,4,5} John B Carlin,^{2,4} Mimi LK Tang,^{2,4,5} Sarath Ranganathan,^{2,4,5} David Burgner,^{2,4,6} Terry Dwyer,^{7,8} Fiona Collier,^{1,3} Kim Jachno,² Peter Sly,⁹ Christos Symeonides,^{1,2,4} Kathleen McCloskey,^{1,2,3,4} John Molloy,^{1,2,3} Michael Forrester,^{1,3} and Anne-Louise Ponsonby^{2,4}

¹Barwon Health, Geelong, VIC, Australia, ²Murdoch Childrens Research Institute, Parkville, VIC, Australia, ³Deakin University, Geelong, VIC, Australia, ⁴University of Melbourne, Parkville, VIC, Australia, ⁵Royal Children's Hospital, Parkville, VIC, Australia, ⁶Department of Paediatrics, Monash University, Clayton, VIC, Australia, ⁷Murdoch Childrens Research Institute, Royal Children's Hospital, Melbourne, Victoria, Australia, ⁸The George Institute for Global Health, Oxford, United Kingdom and ⁹University of Queensland, Queensland Children's Medical Research Institute, Brisbane, QLD, Australia

*Corresponding author. Child Health Research Unit, Barwon Health, 1/75 Bellerine Street, Geelong, VIC 3220, Australia. E-mail: peter.vuillermin@deakin.edu.au

Accepted 17 February 2015

Summary

The modern environment is associated with an increasing burden of non-communicable diseases (NCDs). Mounting evidence implicates environmental exposures, experienced early in life (including in utero), in the aetiology of many NCDs, though the cellular/molecular mechanism(s) underlying this elevated risk across the life course remain unclear. Epigenetic variation has emerged as a candidate mediator of such effects. The Barwon Infant Study (BIS) is a population-derived birth cohort study (n = 1074 infants) with antenatal recruitment, conducted in the south-east of Australia (Victoria). BIS has been designed to facilitate a detailed mechanistic investigation of development within an epidemiological framework. The broad objectives are to investigate the role of specific environmental factors, gut microbiota and epigenetic variation in early-life development, and subsequent immune, allergic, cardiovascular, respiratory and neurodevelopmental outcomes. Participants have been reviewed at birth and at 1, 6, 9 and 12 months, with 2and 4-year reviews under way. Biological samples and measures include: maternal blood, faeces and urine during pregnancy; infant urine, faeces and blood at regular intervals during the first 4 years; lung function at 1 month and 4 years; cardiovascular assessment at 1 month and 4 years; skin-prick allergy testing and food challenge at 1 year; and neurodevelopmental assessment at 9 months, 2 and 4 years. Data access enquiries can be made at [www.barwoninfantstudy.org.au] or via [peter.vuillermin@deakin.edu.au].

Key Messages

- BIS has been designed to investigate during early life: (i) the relationship between the maternal and infant gut microbiome, epigenetic profile and immune development; (ii) the determinants of lung development and function; (iii) the initiation and potentiation of atherosclerosis and cardiovascular disease risk; and (iv) factors contributing to neurodevelopmental outcomes.
- A series of nested case-cohort studies is being conducted in order to address research questions relating to biological mechanisms.
- Integrated cohort-wide genomic and epigenomic analysis will investigate molecular mediators of risk for a wide range of NCDs.
- Maternal folate levels during pregnancy may influence the epigenetic profile of the developing infant and were higher in BIS than reported in previous population-derived pregnancy cohorts.

Why was the study set up?

To reduce the burden of NCDs in the modern environment, we need a detailed understanding of the mechanisms by which specific early-life environmental exposures predispose to subsequent health outcomes. In the current era of 'omics' technology,¹ the Barwon Infant Study (BIS) has been designed to facilitate laboratory investigation of development and disease in the context of a population-derived antenatally recruited cohort with detailed environmental data and extensive, longitudinally assembled biological specimens. BIS involves an overarching investigation of potential mediators of environmental risk such as the human epigenome (BIS Epigenome) and microbiome (BIS Microbiome). With respect to disease-related phenotype measurement, the aims are characterized with reference to biological systems: BIS Immune, BIS Respiratory, BIS Cardiovascular and BIS Neurodevelopment.

BIS Epigenome

The objective of BIS Epigenome is to investigate the interplay between genetic, environmental and epigenetic

factors, both to define the level of variation in the early-life epigenome in response to specific exposures, and also to identify epigenetic variation associated with healthy development and disease. Considerable evidence exists in support of the Developmental Origins of Health and Disease (DOHaD) hypothesis that implicates early-life environmental exposures as altering non-communicable disease (NCD) risk; and epigenetic variation has emerged as candidate mediator of such long-term 'programming' effects.²⁻⁶ However, establishing a role for early-life epigenetic variability as a mediator of NCDs is challenging, particularly as epigenetic marks are subject to genetic, temporal and spatial (tissue-specific) variability. As such, the importance of epigenetics cannot be reliably inferred retrospectively, nor from non-target tissue.⁷ In this context, BIS Epigenome has been designed to address a wide range of hypotheses along a proposed causal pathway (Figure 1), by maximizing exposure-related data, diversity of collected biospecimens, and phenotypic data (including clinical parameters) at multiple time points commencing prior to birth. Our initial aim is to test the hypothesis that a subset of methylation-sensitive genes (MSGs), regulating naïve

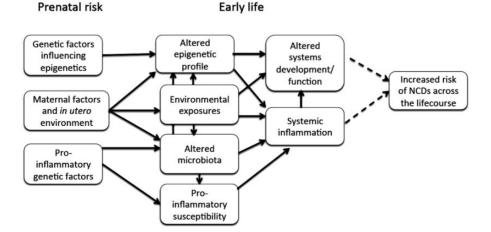


Figure 1. The overall mediation model under investigation in BIS. NCDs, non-communicable diseases.

Th-cell function, determines susceptibility to allergic disease. This results in altered gene expression, differential capacity to generate Th-cell subtypes, and altered immune responses following cell activation.

BIS Microbiome

The objective of BIS Microbiome is to conduct a longitudinal investigation of the relationship between the composition and metabolic products of the maternal and infant gut microbiome, immune development (including epigenetic profiles) and allergic disease, asthma and atherosclerosis. Recent evidence in animal models has shown that dietary factors may modify the risk of allergic disease and asthma via changes in the large bowel microbiome and the production of short chain fatty acids (SCFAs), which in turn have clearly delineated effects on the local and systemic immune system.^{8,9} It has also been shown that Clostridia regulate innate lymphoid cell function and intestinal permeability to protect against allergen sensitization.¹⁰ These findings may be of substantial public health significance, but human studies are now required. Our initial aims are to test the hypotheses that a faecal profile at 1 month of postnatal age characterized by (i) low diversity, (ii) low Clostridia and (iii) low SCFAs is associated with an increased risk of IgE-mediated food allergy at age 1 year.

BIS Immune

The objective of BIS Immune is to evaluate the relationship between pre- and postnatal microbial exposure, the large bowel microbiome and its metabolites, vitamin D status (VDS), early-life immune development and risk of allergic disease, asthma and other NCDs. Recent studies have suggested that increased regulatory T (Treg) cells may contribute to reduced risk of allergic disease and asthma among children from farming environments.¹¹ There is also emerging evidence that low VDS may be associated with an increased risk of allergic outcomes and that this relationship may be modified by genetic and or environmental factors.¹² Our initial aims are to test the hypotheses: that a reduced proportion of Treg cells in peripheral blood during early infancy is associated with an increased risk of food allergy; that the deficit in Treg relates to the composition and metabolic products of the large bowel microbiome; and that the relationship between VDS and food allergy is modified by the composition of the large bowel microbiome.

BIS Respiratory

The objective of BIS Respiratory is to investigate the relationship between postnatal immune development, lower respiratory tract illness, aeroallergen sensitization and deterioration in lung function during the first 3 years of life.^{13–15} Early-life respiratory development can have a substantial impact on long-term respiratory health.¹⁶ Early-life immune dysregulation is associated with an increased risk of both aeroallergen sensitization and febrile lower respiratory tract infections during the first years of life.¹³ In turn, aeroallergen sensitization and febrile lower respiratory tract infections during early life are associated with an increased risk of asthma in later childhood.¹⁴ Both processes result in respiratory inflammation during a critical period of lung development.¹⁵

BIS Cardiovascular

The objective of BIS Cardiovascular is to conduct a comprehensive longitudinal investigation of factors contributing to the development of the inflammatory process of atherosclerosis and of other cardiovascular disease (CVD) risk factors, from early life onwards. Current preventive strategies for CVD target adults, but the underlying pathology of CVDatherosclerosis-often begins in utero¹⁷ and progresses for decades before becoming clinically apparent.¹⁸ Early life is therefore a critical period for the initiation and progression of atherosclerosis but is a largely overlooked window of opportunity for prevention. This is the first study to investigate aortic intima-media thickness (IMT) longitudinally from birth into early childhood and its relationship with other cardiovascular phenotypes. Our initial aim is test the hypotheses that perinatal inflammation is associated with increased aortic intima-media thickness at 1 month of age, and that early-life infection burden is associated with an adverse cardiovascular risk in pre-school children.

BIS Neurodevelopment

The objective of BIS Neurodevelopment is to investigate whether higher levels of exposure to specific modern chemicals are associated with deficits in validated measures of executive function, memory, behaviour, language and general cognitive development during the first years of life. There has been a well-documented increase in the burden of disorders of development and behaviour within paediatrics.¹⁹ The environmental factors contributing to this increase are unknown, but there is considerable concern regarding the role of modern environmental chemical exposures.²⁰ The array of biospecimens collected in BIS provides a unique opportunity to assess the association between exposure to specific modern chemical exposures in early life and adverse neurodevelopment. The potential neurotoxicants currently under investigation include bisphenol A (BPA) and phthalates. The relationship between these exposures and immune development will also be explored.

Table 1. Eligibility criteria

Inclusion criteria	Exclusion criteria
Eligible women were:	Women were excluded if they:
1. Residents of the Barwon Statistical	1. Were not an Australian permanent resident
Division (geographically defined	2. Were unable to complete questionnaires without the assistance of an interpreter
region) 2. Pregnant at no more than 28 weeks of	3. Were unable to give informed consent for various reasons and no third party could be identified or, informed consent was not given
gestation at the time of enrolment 3. Planning to give birth at either	4. Were under the age of 18 years at the time of maternal blood sample collected at 28 weeks of pregnancy
Geelong Hospital (public) or St John of God Hospital (private)	5. Were previous participants of the Barwon Infant Study with at least one live-born child already included in the cohort
4. Intending to be available for the dur- ation of the study	6. Were planning to pay to have their infant's cord blood stored privately for future use^a7. Had moved out of the Barwon Statistical Division by the time the baby was born
	Infants were excluded if they:
	1. Were born before 32 completed weeks of gestation
	2. Had a serious illness, identified during the first few days of life
	3. Had a known major congenital malformation or genetically determined disease

^aPrivate cord blood banking is currently uncommon in Australia.

Who is in the sample?

The Barwon region, which includes and surrounds the city of Geelong, has a range of primary industries and incorporates metropolitan, rural and coastal areas. The population characteristics are similar to those of the Australian population overall, with the exception that there is a smaller proportion from non-English-speaking backgrounds. of families Approximately 260 000 people live in the Barwon region and there are about 3000 live births per year. More than 90% of these occur at either Geelong Hospital (a government-funded healthcare facility) or St John of God Hospital (a private facility). At both hospitals pregnant women have an antenatal book-in appointment at approximately 15 weeks of pregnancy, and women attending this antenatal clinic were invited to participate in BIS. The eligibility criteria are shown in Table 1. The 3-year recruitment phase was completed in June 2013 (n = 1158 women). The baseline characteristics of the participating infants (n = 1074) are shown in Table 2. From monitoring the attendance of over 1000 women at the 15-week hospital book-in appointments, more than 90% of attendees reported meeting the self-assessed eligibility criteria, and among those invited to participate, our recruitment rate was approximately 33%. Focus group work indicates that this relates to the high participant burden and the bio-intensive nature of the protocol. A comparison of participating mothers and non-responders is shown in Table 3. For certain analyses we will examine potential sensitivity of results to participation bias by weighting observed data by the inverse of the estimated probability of participation,²¹ with these estimates obtained as predicted values from a logistic regression of participation on sex, maternal age, household size and socioeconomic status by postcode.

How often are cohort members being followed-up?

There have been frequent, and ongoing, participant contacts during pregnancy and the first postnatal years (Table 4). The 4-year reviews commenced in late 2014 and the follow-up schedule beyond 4 years are yet to be finalized. The retention rate for the 1-year reviewwas 894 of 1074 eligible infants (83.2%) (Figure 2). Participants who had not completed the 1-year review were more likely to have been born in the government-funded hospital and to have a lower birthweight; their parents were more likely to be younger and to have a lower income; and their mothers were less likely to have attended tertiary education and were more likely to have smoked cigarettes or been exposed to passive smoke during pregnancy (Table 5).

What has been measured?

Wherever possible we have used questionnaire items for which validity has been examined and established. Questionnaires have been developed to facilitate pooling of data with other birth cohort studies being conducted in Australia (such as the HealthNuts study in Melbourne²²) and internationally. In particular, BIS is a member the International Childhood Cancer Cohort Consortium (I4C)²³ and the International Inflammation Network (in-FLAME). The questionnaire domains and timing are shown in Table 4. The schedule of biosample collection and funded assays during pregnancy and the first 3 years of life is shown in Table 6. The schedule of physical, physiological and clinical measurements is shown in Table 7.

Characteristics	Inception birth cohort ($n = 1074$)
Twins	20 (10 pairs) (1.9%)
Sex of child: male	556 (51.8%)
Maternal age, years (mean and standard deviation)	32.1 (4.8)
Paternal age, years (mean and	34.2 (5.8)
standard deviation) $n = 1013$	
Maternal level of education:	
Less than year 10 of high school	12 (1.1%)
Year 10 of high school equivalent	77 (7.3%)
Year 12 of high school equivalent	161 (15.2%)
Trade, certificate or diploma	253 (23.9%)
Bachelor degree	349 (33.0%)
Postgraduate degree	190 (18.0%)
Other	16 (1.5%)
Delivered in a publicly owned (government) hospital Household income (gross, Australian dollars per annur	
Less than \$25,000	26 (2.5%)
\$25,000 to \$49,999	99 (9.3%)
\$50,000 to \$74,999	184 (17.3%)
\$75,000 to \$99,999	263 (24.8%)
\$100,000 to \$149,999 More than \$150,000	340 (32.0%)
Unsure or declined to answer	119 (11.2) 30 (2.9%)
Number of siblings:	50 (2.776)
0	449 (42.2%)
1	378 (35.5%)
2	182 (17.1%)
3 or more	55 (5.2%)
Maternal cigarette smoking:	,
3 months prior to conception:	
None	885 (84.5%)
1–10 per day	103 (9.8%)
11–20 per day	43 (4.1%)
>20 per day	16 (1.5%)
During first trimester:	
None	949 (90.4%)
1–10 per day	80 (7.6%)
11–20 per day	17 (1.6%)
>20 per day	4 (0.4%)
During second trimester:	
None	984 (93.7%)
1–10 per day	54 (5.1%)
11–20 per day	11 (1.0%)
>20 per day	1 (0.1%)
Passive smoking (during	182 (17.1%)
preconception or pregnancy)	
Pet ownership	781 (73.8%)
Livestock ownership	73 (7.0%)
Family history in a first-degree relative of:	500 (51 (0))
Asthma	539 (51.6%)
Hay fever	668 (64.4%)
Eczema	475 (45.8%)
Delivery via caesarean section	324 (30.5%)
Gestational age at birth:	
32 to 36 completed weeks	43 (4.0%)
37 to 42 completed weeks	1021 (96.0%)
> 42 completed weeks	0 (0.0%)
Birthweight in grams (mean and standard deviation)	3530 (525)

Assessment of eczema status

The presence of eczema is defined using the Williams UK diagnostic criteria.²⁴ The severity of eczema is assessed using the SCORAD.²⁵ Atopic eczema is defined as the presence of eczema plus allergic sensitization (as demonstrated by a positive skin-prick test to one or more allergens).

Assessment of allergic sensitisation

Skin-prick allergy testing (SPT) is performed according to standard guidelines.²⁶ A positive skin-prick test is defined as a wheal diameter at least 2 mm greater than that produced by a negative control solution, measured at 15 min. We perform SPT using Quintips®to the following allergens: cow's milk, egg, peanut, sesame, cashew, dust mite (*Dermatophagoides pteronyssinus* 1), cat, dog, rye grass and *Alternaria tenius* (Hollister Stier, Aloystal, ALK®).

Assessment of IgE-mediated food allergy

Infants who exhibit a positive SPT to any of the five foods tested are invited to attend a BIS food allergy clinic for clinical assessment and/or oral food challenge. Infants with a clear history of an immediate-type reaction following exposure to a specific food to which they are skin-prick positive are classified as allergic to that food. In the absence of such history, oral food challenges for egg, peanut, sesame and cashew are undertaken regardless of the SPT wheal size,²² using standardized food challenge protocols.²⁷ A positive food challenge is defined according to the protocol established by the HealthNuts study.²⁸

Assessment of lung function

Multiple Breath Washout (MBW) is a recently validated technique for measuring lung function, which is available for use in infants during natural (unsedated) sleep.²⁹ The technique measures the degree of ventilation inhomogeneity (inefficient breathing), which has emerged as an important feature of early respiratory disease processes.³⁰ In individuals with asthma, ventilation inhomogeneity reflects the degree of peripheral airway obstruction and is a major determinant of airway responsiveness.³²

Assessment of cardiovascular risk in early life

The distal aorta is the optimal site to assess early markers of atherosclerosis in infancy.³³ Aortic IMT is a validated measure of preclinical atherosclerosis in childhood, but one that has only recently been applied to newborns.³⁴ The extent of atherosclerosis in the aorta correlates with the extent of atherosclerosis in the coronary arteries in later life (r = 0.37, p = 0.001).³⁵ In both unselected children and in those at increased risk of NCDs (e.g. diabetes or hypercholesterolaemia), aortic IMT is actually a more sensitive measure of atherosclerosis than carotid IMT.^{36–38} We will

Characteristics	Participants ($n = 1064$)	Non-responders ($n = 2869$)
First-degree relative with asthma	539/1059 (50.9%)	506/1600 (24.1%)
First-degree relative with eczema	475/1057 (44.9%)	362/2094 (17.3%)
Socioeconomic index tertiles for area code		
Low SEIFA	259 (25.6%)	772 (32.3%)
Medium SEIFA	194 (19.2%)	466 (19.5%)
High SEIFA	557 (55.1%)	1154 (48.2%)
Remoteness classification for area code		
Urban	276 (27.1%)	604 (25.1%)
Suburban	742 (72.8%)	1798 (74.7%)
Rural	1 (0.1%)	4 (0.2%)
Number of people living in the family home		
1 person	12 (1.1%)	17 (0.8%)
2 people	410 (38.9%)	800 (38.5%)
3 people	363 (34.5%)	698 (33.6%)
4 people	199 (18.9%)	357 (17.2%)
5 or more people	69 (6.6%)	207 (9.9%)

SEIFA, socioeconomic index tertile for area.

Domains	28-week antenatal	Birth	1 month	3 months	6 months	9 months	1 year	18 months	2 years	4 years
Nature of contact:										
Physical review	+	+	+		+	+	+		+	+
Questionnaires	+	+	+	+	+	+	+	+	+	+
Mother's health	+		+							
Mother's mental health	+		+		+		+		+	+
Mother's medication use	+		+		+		+		+	
Parental characteristics	+									
Family medical history	+									
Demographic & SES measures	+		+				+		+	
Pets/livestock	+		+				+		+	+
Parental lifestyle	+		+		+		+		+	+
Breastfeeding	+	+	+	+	+	+	+			
Child's diet			+	+	+	+	+	+		+
Food reactions			+	+	+	+	+	+	+	+
Child's eczema symptoms			+	+	+	+	+	+	+	+
Child's respiratory health			+	+	+	+	+	+	+	+
Child's other illnesses			+	+	+	+	+	+	+	+
Child's health resource utilization			+	+	+	+	+	+	+	+
Child medications			+	+	+	+	+	+	+	+
Sibling health			+		+		+		+	+
Pesticide exposure	+		+		+	+	+	+	+	+
Household chemical exposure	+		+		+	+	+		+	+
Parental sun exposure	+									
Child sun exposure			+		+		+		+	+
Child care			+		+		+	+	+	+
Child's sleeping			+		+		+	+	+	+
Household heating/cooling			+			+	+		+	+
Child's hygiene			+		+		+		+	+
Child's behaviour and neurodevelopment						+		+	+	+
Parenting practices						+			+	
TV/screen time							+		+	+

SES, socioeconomic status.

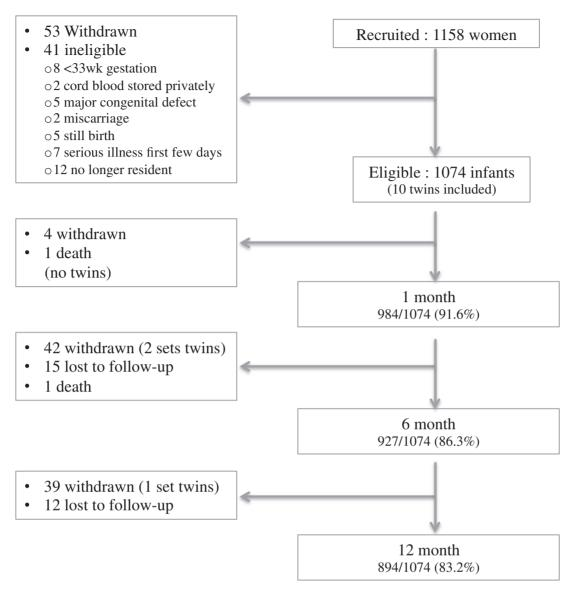


Figure 2. Retention data among the inception birth cohort (*n* = 1074).

also measure blood pressure at all ages and, additionally, carotid IMT and pulse wave velocity (a validated measure of arterial elasticity) at 3 years of age.

Assessment of neurodevelopment

At 9 months we conduct direct measurements of executive function and processing speed,^{39,40} in combination with parent-reported measures of global development⁴¹ and temperament.⁴² At 18 months early language development is assessed by questionnaire.⁴³ At 2 years we conduct a direct measurement of cognitive, language and motor development using the Bayley Scales of Infant and Toddler Development (third edition),⁴⁴ in combination with the Child Behaviour Checklist.⁴⁵ Executive function is again assessed at 4 years.

What has it found? Key findings and publications

We have published review and or hypothesis papers regarding a number of the investigations in BIS,^{46–48} described the potential role of cord blood flow cytometry as a population screening strategy⁴⁹ and reported the performance of baseline measurement techniques.⁵⁰ Recruitment and definition of the BIS inception cohort was completed in December 2013 and numerous manuscripts are in preparation.

Maternal folate levels during pregnancy

Sufficient folate status prior to conception and through the first trimester of pregnancy is recommended to reduce

Table 5. Comparison of baseline characteristics on retention to 1 ye	ear
--	-----

Characteristics	Completed the 12 month revie	W
	Yes $(n = 894)$	No (<i>n</i> = 180)
Twins	14 (7 pairs) (1.6%)	6 (3 pairs) (3.3%)
Sex of child: male	463 (51.8%)	93 (51.7 %)
Maternal age, years (mean and standard deviation)	32.6 (4.5)	29.5 (5.2)
Paternal age, years (mean and standard deviation) $n = 1013$	34.6 (5.6)	32.5 (6.8)
Maternal level of education:		
Less than year 10 of high school	6 (0.7%)	6 (3.4 %)
Year 10 of high school equivalent	40 (4.5%)	37 (21.3%)
Year 12 of high school equivalent	123 (13.9%)	38 (21.8%)
Trade, certificate or diploma	219 (24.8%)	34 (19.5%)
Bachelor degree	315 (35.6%)	34 (19.5%)
Postgraduate degree	168 (19.0%)	22 (12.6%)
Other	13 (1.5%)	3 (1.7%)
Delivered in a publicly owned (government) hospital	618 (69.7%)	157 (88.7%)
Household income (gross, Australian dollars per annum):		
Less than \$25,000	13 (1.5%)	13 (7.5%)
\$25,000 to \$49,999	66 (7.4%)	33 (19.0%)
\$50,000 to \$74,999	154 (17.4%)	30 (17.2%)
\$75,000 to \$99,999	228 (25.7%)	35 (20.1%)
\$100,000 to \$149,999	303 (34.2%)	37 (21.3%)
More than \$150,000	102 (11.5%)	17 (9.8%)
Unsure or declined to answer	21 (2.4%)	9 (5.2%)
Number of siblings:		
0	372 (41.9%)	77 (43.5%)
1	315 (35.5%)	63 (35.6%)
2	158 (17.8%)	24 (13.6%)
3 or more	42 (4.7%)	13 (7.3%)
Maternal cigarette smoking:		
3 months prior to conception:		
None	769 (87.9%)	116 (67.4%)
1–10 per day	74 (8.5%)	29 (16.9%)
11–20 per day	23 (2.6%)	20 (11.6%)
>20 per day	9 (1.0%)	7 (4.1%)
During first trimester:		
None	820 (93.3%)	129 (75.4%)
1–10 per day	46 (5.2%)	34 (19.9%)
11–20 per day	11 (1.3%)	6 (3.5%)
>20 per day	2 (0.2%)	2 (1.2%)
During second trimester:		
None	846 (96.2%)	138 (80.7%)
1–10 per day	29 (3.3%)	25 (14.6%)
11–20 per day	3 (0.3%)	8 (4.7%)
>20 per day	1 (0.1%)	0 (0.0%)
Passive smoking (during preconception or pregnancy)	136 (15.3%)	46 (26.0%)
Pet ownership	651 (73.6%)	130 (74.7%)
Livestock ownership	62 (7.1%)	11 (6.4%)
Family history in a first-degree relative of:		
Asthma	442 (50.6%)	97 (57.1%)
Hay fever	573 (65.9%)	95 (56.9%)
Eczema	405 (46.8%)	70 (40.5%)
Delivery via caesarean section	278 (31.3%)	46 (26.3%)
Gestational age at birth:		
32 to 36 completed weeks	36 (4.5%)	7 (4.1%)
37 to 42 completed weeks	851 (95.9%)	170 (96.0%)
> 42 completed weeks	0 (0.0%)	0 (0.0%)
Birthweight in grams (mean and standard deviation)	3547.6 (524.0)	3442.4 (527.2)

Specimens	28-week antenatal	Birth	1 month	6 months	9 months	1 year	2 years	4 years
Blood ,	Maternal	Cord blood		Child		Child		Child
Funded assays/ measures	Vitamin D, lipid profile, CRP, endotoxin, red cell	Vitamin D, flow cytometry, IFNy mRNA response capacity and gene		Vitamin D, flow cytometry, IFNy response capacity and gene methylation		Vitamin D, flow cytometry, IFNy response capacity and gene methylation		Lead
	folate	methylation						
Faeces	Maternal	Meconium	Child	Child		Child	Child	Child
Funded assays/			Short chain					
measures			fatty acids					
Saliva				Maternal & child		Child		
Anterior nasal swab		Child	Child	Child		Child		Child
Urine	Maternal		Child		Child	Child		
Funded assays/	Cotinine, Pthalates,							
measures	Bisphenol A							
Hair			Maternal &					
			child					
Breast milk			Child					

CRP, C-reactive protein; IFNy, interferon gamma; mRNA, messenger ribonucleic acid.

Table 7. Schedule of	physical, physiological	and clinical measurements
----------------------	-------------------------	---------------------------

Measurements	28-week antenatal	Birth	1 month	6 months	9 months	1 year	2 years	4 years
Lung function			Child					Child
Transabdominal ultrasound (aortic intima-media thickness)			Child					Child
Blood pressure			Child					Child
Carotid intima-media thickness								Child
Pulse-wave velocity								Child
Ultrasound measurement of fetal growth	Maternal & child							
Eczema status			Child	Child		Child		Child
Skin-prick allergy testing						Child		Child
Formal food challenge among sensitized infants						Child		Child
Height, weight & head circumference	Maternal & paternal	Child	Maternal	Child		Child	Child	Child
Skinfold thickness		Child	Child	Child		Child	Child	Child
Fagan test of Infant Intelligence					Child			
A-not-B task					Child			
BAYLEY-III developmental assessment							Child	
Child Behaviour Checklist for Ages 11/2-5							Child	
Executive function tasks								Child

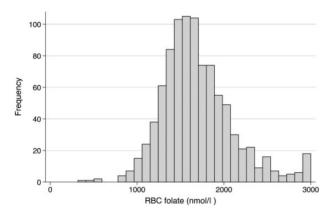


Figure 3. The distribution of maternal red blood cell (RBC) folate among BIS mothers (n = 939) at 28 to 32 weeks of pregnancy.

the risk of neural tube defects (NTDs) and other major congenital malformations.⁵¹ In this context, folic acid food fortification programmes have been introduced in many parts of the world-including Australia in 2009. Women are also advised to increase folate intake during pregnancy.⁵² Of potential concern, folic acid in pregnancy has been linked to epigenetic changes associated with an increased risk of allergic disease and asthma,53 although the evidence from human cohort studies is conflicting.⁵⁴ The implementation of mandatory fortification of flour with folic acid has been associated with a reduced prevalence of folate deficiency among Australian women of childbearing age,⁵⁵ but there are no recent data regarding maternal folate levels during pregnancy. A red blood cell (RBC) folate level of greater than approximately 900 nmol/l is considered sufficient to reduce the risk of NTDs.⁵¹ Although there is little

evidence to guide the upper limit of the desired range, previous studies have used a threshold of 2000 nmol/l;⁵⁵ 998 of 1064 (93.8%) women reported taking supplements or multivitamins containing folic acid during the first and second trimesters of pregnancy. RBC folate was measured at 28 to 32 weeks of gestation in 939/1064 (88%) mothers. The mean (standard deviation) RBC folate was 1693 (95% confidence interval 1667 to 1720) nmol/l; only 10/939 (1.1%) of women had a level <900 nmol/l whereas173/939 (18.4%) had a level >2000 nmol/l (Figure 3). These levels are higher than have been reported in previous population-derived cohorts of pregnant women.⁵⁶

What are the main strengths and weaknesses?

The major strengths of BIS are the population-derived antenatal sampling frame, in combination with a highly detailed array of longitudinally assembled biospecimens and physiological/clinical measures. The majority of previous and contemporary birth cohort studies are: either (i) substantially larger than BIS but have a much less extensive schedule of biospecimen collection and physiological measures (depth of phenotyping); or (ii) involve a similar level of participant burden to BIS, but are undertaken among smaller cohorts focused on particular phenotypic outcomes. The population-derived design of BIS will enable us to address a range of outcomes, and facilitates a nested case-cohort approach to research questions where the biospecimen processing and analysis are resource-intensive; for example, studies involving isolation and detailed characterization of specific cryopreserved mononuclear cell populations. A nested case-cohort approach can provide a similar level of rigour and statistical power to using the entire cohort for addressing resource-intensive research questions, but is far more efficient in terms of both cost and biosamples.

The detailed protocol poses high participant burden, so optimizing participation and attrition rates among the unselected cohort is an important challenge. The Barwon setting is well suited to this approach, as it is serviced by a single obstetric and paediatric network and enjoys a strong sense of community, while also encompassing a substantial population.

The research agenda has evolved to incorporate a number of different health outcomes that have origins in early life and which are believed/hypothesized to share many environmental and immunological determinants. It has been designed to foster interdisciplinary synergies and cross-pollination between different lines of investigation. For example, the detailed description of gut microbiota and immune development in the BIS Immune component are likely to be relevant to the initiation and potentiation of the inflammatory process under investigation in BIS Respiratory and BIS Cardiovascular, respectively.

There are limitations to the study. By international standards, a sample of 1074 infants is a relatively small cohort, and this will limit our capacity to investigate uncommon outcomes and to perform exploratory genomic association studies, especially for dichotomous phenotypes. We have judged that, in view of the high participant burden, it would be difficult to maintain an adequate retention rate among a larger, multi-centre cohort. Our participation fraction was approximately 33%, which may detract from the population representativeness of the cohort but is unlikely to introduce substantial bias in estimates of exposure-disease associations.⁵⁷

These limitations are, however, offset by the detailed longitudinal data and biological specimens, as well as physiological and clinical measurements. The capacity of epidemiological studies, including cohorts, to incorporate molecular biology and 'omics' has recently been discussed in depth.¹ With this in mind, BIS has been designed to achieve a balance between statistical power, deep phenotyping and a manageable level of participant burden.

Can I get hold of the data? Where can I find out more?

Further information about BIS can be obtained via the BIS website: [www.barwoninfantstudy.org.au] or by e-

Funding

The initial establishment work and infrastructure for the BIS was supported by the Murdoch Childrens Research Institute and Barwon Health. Deakin University is now a partner organization and has provided funding and infrastructure. Funding has been provided by the National Health and Medical Research Council of Australia (607370, 1009044, 102997, 1082037, 1076667 and 1084017), the Jack Brockhoff Foundation, the Scobie Trust, the Shane O'Brien Memorial Asthma Foundation, the Our Women's Our Children's Fundraising Committee Barwon Health, the Rotary Club of Geelong, the Shepherd Foundation, the Victorian Government's Operational, and the Ilhan Foundation.

Acknowledgements

We thank the BIS participants for the generous contribution they have made to this project. We also thank current and past staff for their efforts in recruiting and maintaining the cohort and in obtaining and processing the data and biospecimens. PV confirms that the references have been checked for accuracy and completeness, and will act as the guarantor for this paper. We confirm that the material in this paper has not been published previously.

Conflict of interest: Mimi Tang is on the medical advisory board (Oceania) Nestle Nutrition Institute; the medical advisory board (Australia New Zealand) Nutricia; Global scientific advisory board immunology allergy Danone Nutricia; and has received speaker fees from Danone Nutricia.

References

- Kuller LH, Bracken MB, Ogino S, Prentice RL, Tracy RP. The role of epidemiology in the era of molecular epidemiology and genomics: summary of the 2013 AJE-sponsored Society of Epidemiologic Research Symposium. *Am J Epidemiol* 2013;178: 1350–54.
- Gluckman PD. Epigenetics and metabolism in 2011: Epigenetics, the life-course and metabolic disease. *Nat Rev Endocrinol* 2011; 8:74–76.
- Godfrey KM, Sheppard A, Gluckman PD *et al.* Epigenetic gene promoter methylation at birth is associated with child's later adiposity. *Diabetes* 2011;60:1528–34.
- Feinberg AP. Epigenomics reveals a functional genome anatomy and a new approach to common disease. *Nat Biotechnol* 2010; 28:1049–52.
- Feinberg AP. Genome-scale approaches to the epigenetics of common human disease. *Virchows Arch* 2010;456:13–21.
- Feinberg AP, Irizarry RA, Fradin D *et al.* Personalized epigenomic signatures that are stable over time and covary with body mass index. *Sci Transl Med* 2010;2:49–67.
- Foley DL, Craig JM, Morley R *et al.* Prospects for epigenetic epidemiology. *Am J Epidemiol* 2009;169:389–400.

- Furusawa Y, Obata Y, Fukuda S *et al.* Commensal microbederived butyrate induces the differentiation of colonic regulatory T cells. *Nature* 2013;504:446–50.
- Trompette A, Gollwitzer ES, Yadava K *et al*. Gut microbiota metabolism of dietary fiber influences allergic airway disease and hematopoiesis. *Nat Med* 2014;20:159–66.
- Stefka AT, Feehley T, Tripathi P *et al*. Commensal bacteria protect against food allergen sensitization. *Proc Natl Acad Sci U S A* 2014;111:13145–50.
- Lluis A, Depner M, Gaugler B *et al.* Increased regulatory T-cell numbers are associated with farm milk exposure and lower atopic sensitization and asthma in childhood. *J Allergy Clin Immunol* 2014;133:551–59.
- 12. Allen KJ, Koplin JJ, Ponsonby AL *et al*. Vitamin D insufficiency is associated with challenge-proven food allergy in infants. *J Allergy Clin Immunol* 2013;131:1109–16.
- Stern DA, Morgan WJ, Halonen M, Wright AL, Martinez FD. Wheezing and bronchial hyper-responsiveness in early childhood as predictors of newly diagnosed asthma in early adulthood: a longitudinal birth-cohort study. *Lancet* 2008;372:1058–64.
- Oddy WH, de Klerk NH, Sly PD, Holt PG. The effects of respiratory infections, atopy, and breastfeeding on childhood asthma. *Eur Resp J* 2002;19:899–905.
- Holt PG, Sly PD. Viral infections and atopy in asthma pathogenesis: new rationales for asthma prevention and treatment. *Nat Med* 2012;18:726–35.
- Stern DA, Morgan WJ, Wright AL, Guerra S, Martinez FD. Poor airway function in early infancy and lung function by age 22 years: a non-selective longitudinal cohort study. *Lancet* 2007; 370:758–64.
- Napoli C, D'Armiento FP, Mancini FP *et al*. Fatty streak formation occurs in human fetal aortas and is greatly enhanced by maternal hypercholesterolemia. Intimal accumulation of low density lipoprotein and its oxidation precede monocyte recruitment into early atherosclerotic lesions. *J Clin Invest* 1997;100:2680–90.
- Hong YM. Atherosclerotic cardiovascular disease beginning in childhood. *Korean Circ J* 2010;40:1–9.
- Hiscock H, Roberts G, Efron D *et al.* Children Attending Paediatricians Study: a national prospective audit of outpatient practice from the Australian Paediatric Research Network. *Med J Aust* 2011;194:392–97.
- 20. Grandjean P, Landrigan PJ. Developmental neurotoxicity of industrial chemicals. *Lancet* 2006;368:2167–78.
- Little RJA, Ruben, DB. Statistical Analysis With Missing Data. 2nd edn. Hoboken, NJ: Wiley, 2002.
- Osborne NJ, Koplin JJ, Martin PE *et al.* The HealthNuts population-based study of paediatric food allergy: validity, safety and acceptability. *Clin Exp Allergy* 2010;40:1516–22.
- Brown RC, Dwyer T, Kasten C *et al.* Cohort Profile: The International Childhood Cancer Cohort Consortium (I4C). *Int J Epidemiol* 2007;36:724–30.
- Williams HC, Burney PG, Pembroke AC, Hay RJ. The U.K. Working Party's Diagnostic Criteria for Atopic Dermatitis. III. Independent hospital validation. *Br J Dermatol* 1994;131:406–16.
- 25. Kunz B, Oranje AP, Labreze L, Stalder JF, Ring J, Taieb A. Clinical validation and guidelines for the SCORAD index: consensus report of the European Task Force on Atopic Dermatitis. *Dermatology* 1997;195:10–19.

- 26. Bernstein IL, Storms WW. Practice parameters for allergy diagnostic testing. Joint Task Force on Practice Parameters for the Diagnosis and Treatment of Asthma. The American Academy of Allergy, Asthma and Immunology and the American College of Allergy, Asthma and Immunology. Ann Allergy Asthma Immunol 1995;75(6 Pt 2):543–625.
- Koplin JJ, Tang ML, Martin PE *et al.* Predetermined challenge eligibility and cessation criteria for oral food challenges in the HealthNuts population-based study of infants. *J Allergy Clin Immunol* 2011;129:1145–47.
- Osborne NJ, Koplin JJ, Martin PE *et al.* The HealthNuts population-based study of paediatric food allergy: validity, safety and acceptability. *Clin Exp Allergy* 2010; 40:1516–22.
- 29. Sinhal S, Galati J, Baldwin DN, Stocks J, Pillow JJ. Reproducibility of multiple breath washout indices in the unsedated preterm neonate. *Pediatr Pulmonol* 2010;45:62–70.
- Aljassim F, Robinson PD, Sigurs N, Gustafsson PM. A whisper from the silent lung zone. *Pediatr Pulmonol* 2009;44:829–32.
- Verbanck S, Schuermans D, Noppen M, Van Muylem A, Paiva M, Vincken W. Evidence of acinar airway involvement in asthma. *Am J Respir Crit Care Med* 1999;159(5 Pt 1):1545–50.
- 32. Downie SR, Salome CM, Verbanck S, Thompson B, Berend N, King GG. Ventilation heterogeneity is a major determinant of airway hyperresponsiveness in asthma, independent of airway inflammation. *Thorax* 2007;62:684–89.
- Skilton MR, Evans N, Griffiths KA, Harmer JA, Celermajer DS. Aortic wall thickness in newborns with intrauterine growth restriction. *Lancet* 2005;365:1484–86.
- McCloskey K, Vuillermin P, Ponsonby AL, Cheung M, Skilton MR, Burgner D. Aortic intima-media thickness measured by trans-abdominal ultrasound as an early-life marker of subclinical atherosclerosis. *Acta Paediatr* 2014;103:124–30.
- 35. Berenson GS, Srinivasan SR, Bao W, Newman WP 3rd, Tracy RE, Wattigney WA. Association between multiple cardiovascular risk factors and atherosclerosis in children and young adults. The Bogalusa Heart Study. N Engl J Med 1998;338:1650–56.
- Jarvisalo MJ, Jartti L, Nanto-Salonen K *et al.* Increased aortic intima-media thickness: a marker of preclinical atherosclerosis in high-risk children. *Circulation* 2001;104:2943–47.
- Dawson JD, Sonka M, Blecha MB, Lin W, Davis PH. Risk factors associated with aortic and carotid intima-media thickness in adolescents and young adults: the Muscatine Offspring Study. J Am Coll Cardiol 2009;53:2273–79.
- Harrington J, Pena AS, Gent R, Hirte C, Couper J. Aortic intima media thickness is an early marker of atherosclerosis in children with type 1 diabetes mellitus. *J Pediatr* 2009;156:237–41.
- 39. Fagan JF 3rd. Infants' recognition memory for a series of visual stimuli. *J Exp Child Psychol* 1971;11:244–50.
- Diamond A. Development of the ability to use recall to guide action, as indicated by infants' performance on AB. *Child Dev* 1985;56:868–83.
- 41. Ireton H, Thwing E. *Minnesota Infant Development Inventory*. Minneapolis, MN: Behavior Science Systems, 1980.
- Sanson A, Prior M, Oberklaid F, Northam E. Measurement of temperament in 1 to 3 year old children. *Int J Behav Dev* 1987; 10:121–32.
- 43. Wetherby AM, Allen L, Cleary J, Kublin K, Goldstein H. Validity and reliability of the communication and symbolic

behavior scales developmental profile with very young children. *J Speech Lang Hear Res* 2002;**45**:1202–18.

- 44. Bayley N. Bayley Scales of Infant and Toddler Development. San Antonio, TX: Harcourt Assessment, 2006.
- 45. Achenbach TM, Rescoria LA. Manual for the ASEBA Preschool Forms and Profiles. Burlington, VT: University of Vermont, Research Center for Children, Youth and Families, 2000.
- Vuillermin PJ, Ponsonby AL, Kemp AS, Allen KJ. Potential links between the emerging risk factors for food allergy and vitamin D status. *Clin Exp Allergy* 2013;43:599–607.
- Sun C, Burgner DP, Ponsonby AL *et al*. Effects of early-life environment and epigenetics on cardiovascular disease risk in children: highlighting the role of twin studies. *Pediatr Res* 2013;73(4 Pt 2):523–30.
- Vuillermin PJ, Ponsonby AL, Saffery R *et al.* Microbial exposure, interferon gamma gene demethylation in naive T-cells, and the risk of allergic disease. *Allergy* 2009;64:348–53.
- Collier F, Tang M, Ponsonby AL, Vuillermin P. Flow cytometric assessment of cord blood as an alternative strategy for population-based screening of severe combined immunodeficiency. *J Allergy Clin Immunol* 2013;131:1251–52.
- 50. McCloskey K, Ponsonby AL, Carlin JB et al. Reproducibility of aortic intima-media thickness in infants using edge-detection

software and manual caliper measurements. *Cardiovasc Ultrasound* 2014;**12**:18.

- Daly LE, Kirke PN, Molloy A, Weir DG, Scott JM. Folate levels and neural tube defects. Implications for prevention. *JAMA* 1995;274:1698–702.
- 52. Bailey LB. New standard for dietary folate intake in pregnant women. *Am J Clin Nutr* 2000;71(5 Suppl):1304S–07S.
- Hollingsworth JW, Maruoka S, Boon K *et al.* In utero supplementation with methyl donors enhances allergic airway disease in mice. *J Clin Invest* 2008;118:3462–69.
- 54. Brown SB, Reeves KW, Bertone-Johnson ER. Maternal folate exposure in pregnancy and childhood asthma and allergy: a systematic review. *Nutr Rev* 2014;72:55–64.
- 55. Brown RD, Langshaw MR, Uhr EJ, Gibson JN, Joshua DE. The impact of mandatory fortification of flour with folic acid on the blood folate levels of an Australian population. *Med J Aust* 2011;194:65–67.
- Furness DL, Yasin N, Dekker GA, Thompson SD, Roberts CT. Maternal red blood cell folate concentration at 10–12 weeks gestation and pregnancy outcome. J Matern Fetal Neonatal Med 2012;25:1423–27.
- 57. Pizzi C, De Stavola B, Merletti F *et al.* Sample selection and validity of exposure-disease association estimates in cohort studies. *J Epidemiol Community Health* 2010; 65:407–11.